## I need technical support



Sure thing! Our support team is here 24/7 to assist you as needed. Please select an option below depending on which service you are requesting assistance for

I need assistance with WordPress hosting

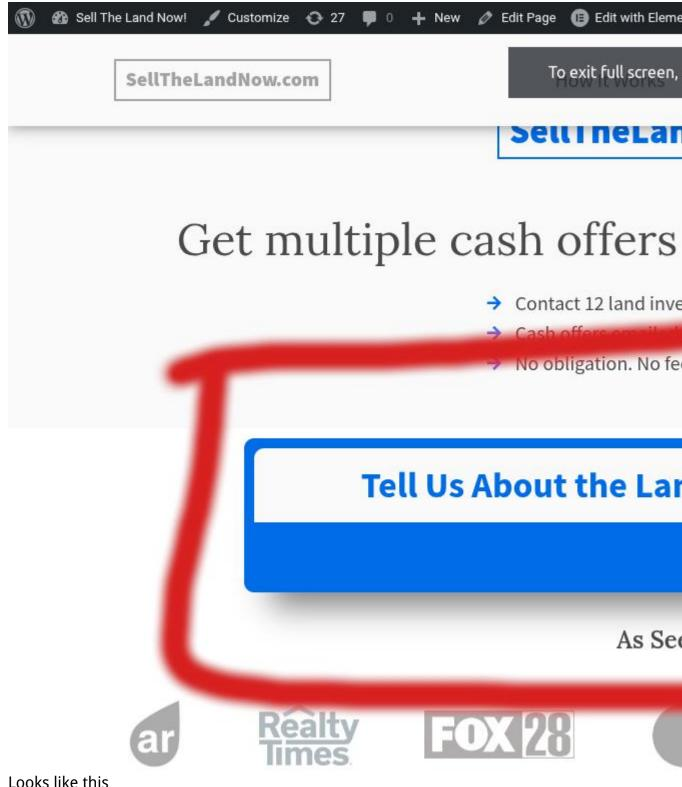


Please select a topic from the list below: Other

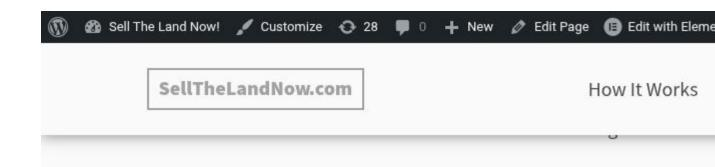
4 *Be sure to include the site name or domain name so we can provide faster support.* 



My client, the owner of SellThe LandNow.com told me his main form on his landing page was broken after changing the IPs for CNAME and A-Record and then moving things around and it broke.



Looks like this



What State and County	is the Property Lo
State	
Get Started	

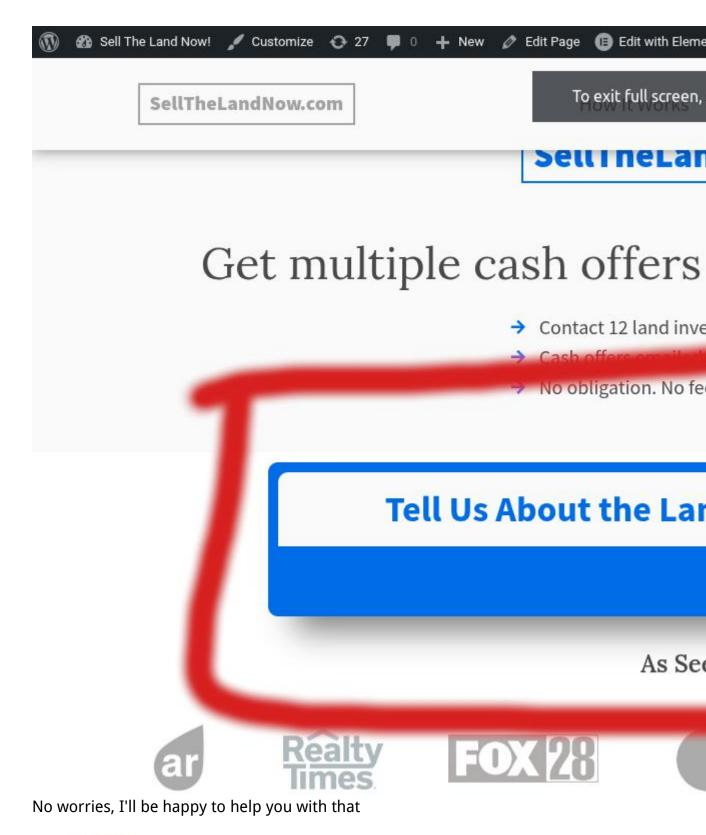








Instead of this (this is with WP error check on) We had both CloudFlare and Kinsta caching and tools on But now it looks like this





Just to confirm - do you know what PHP version the site was running on the previous host before it was migrated to Kinsta? We don't know if it's caching, Cert (dupe certs?), Plugin incomp, conflict between CF and Kindsta... No, it was always ON kinsta Some DNS change or server IPs or something changed in the last 24-hours.

Could it be an updated of the PHP that need downgrading? (Thanks for your help)



Ah, sorry for the misunderstanding - I thought you meant your client had changed the CNAME and A records from another host to us. I've seen an issue like this happen because of the PHP version in the past, but if you didn't migrate, I don't think it's likely - it would only happen if there was a plugin update that is no longer compatible with PHP 8.1

Is it fine if I enable WordPress debugging temporarily? This might display an error to visitors while it's enabled, but I'm curious to get any other information I can about why this is happening. This is what it'll look like but yes you may 🚯 🚳 Sell The Land Now! 🖌 Customize 📀 28 📮 0 🕂 New 🖉 Edit Page 📵 Edit with Eleme

Notice: Function \_load\_textdomain\_just\_in\_time was called **incorrectly**. Translation loading for t code in the plugin or theme running too early. Translations should be loaded at the init action version 6.7.0.) in /www/sellthelandnowcom\_910/public/wp-includes/functions.php on line 611

Notice: Function \_load\_textdomain\_just\_in\_time was called incorrectly. Translation loading for the plugin or theme running too early. Translations should be loaded at the init action or later. 6.7.0.) in /www/sellthelandnowcom\_910/public/wp-includes/functions.php on line 6114

Notice: Function \_load\_textdomain\_just\_in\_time was called incorrectly. Translation loading for t in the plugin or theme running too early. Translations should be loaded at the init action or lat version 6.7.0.) in /www/sellthelandnowcom\_910/public/wp-includes/functions.php on line 611

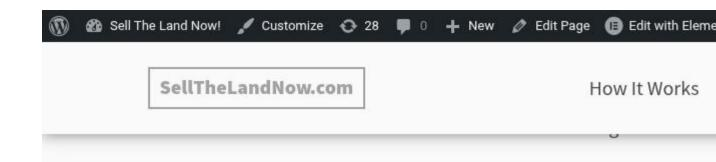
Notice: Function \_load\_textdomain\_just\_in\_time was called incorrectly. Translation loading for t code in the plugin or theme running too early. Translations should be loaded at the init action version 6.7.0.) in /www/sellthelandnowcom\_910/public/wp-includes/functions.php on line 611

SellTheLandNow.com

How It Works



## Get multiple cash offers



Tell Us	About the La
	is the Property Located In?
State	
Get Started	
	As S









When you debug it shows up the way it's supposed to be



Ah, interesting

He's said, "I've had this problem before, a couple years ago, but I forget what it is"

As they say in Hawaiian "Mahalo"

Thank you

(I am not Hawaiian)

Thanks for all your help with this. Top-tier

Any luck, Isaac? It's such a mess of a WP install that updating the plugins makes the site break... so be careful. It's not my work. I really am just the SEO guy.

I am back... I accidentally closed the window... do I still have you?

I put CloudFlare onto "Development Mode"

I mean, I did that before I "called" you to chat

I am not seeing it if you are chatting

I am just seeing three dots



Yes, you still have me

The "Deprecated" warning (when debugging is on) means that the form tried to call a method (GFFormsModel::is\_html5\_enabled) that GravityForms no longer recommends using.

I \*believe\* that this is the reason why it works in debug mode, but not without it - I believe that the method works on debug mode to allow you to test the function, even though it is not allowed for use in Live sites.

According to what I found on the GravityForms code, this function was removed on GF version 2.8 - your site is running version 2.9.1. I see. Is there any way to downgrade? By hand?



Knowing this, there's three potential ways to fix this. In order from easiest to hardest (and from least to most recommended), they're the following:

Disable  $WP\_DEBUG\_LOG$ , but keep  $WP\_DEBUG$  open. This will hide errors on the frontend, but keep the site in debug mode which (if my suspicion is right) will let the form appear just fine

Downgrading by hand - this is easy to do and I can take care of it for you. However, I don't usually recommend running older plugin versions since they can cause conflicts or have vulnerabilities which have been fixed on later versions Update the form/theme code so that it doesn't use the deprecated function. This will require the help of a developer, so it is a bit of a difficult option.

Honestly, I would first try the WP\_DEBUG trick and see if that helps - if the form works fine with that, then I recommend talking to a dev to fix the site/theme code. Let me know if you'd like me to make this change or if anything is unclear

How do I do this? (Before I ask ChatGPT)

> Disable WP\_DEBUG\_LOG, but keep WP\_DEBUG open. This will hide errors on the frontend, but keep the site in debug mode which (if my suspicion is right) will let the form appear just fine

Can you try the WP\_Bug trick? Any of the tricks. You have carte blanche Whatever you need. Please do the debug not log/open trick? Pretty please/




Sure thing
define('WP\_DEBUG', true);
define('WP\_DEBUG\_DISPLAY', false);
define('WP\_DEBUG\_LOG', false);
wat a second while I tru that

Just a second while I try that....



I am a terminal/ssh/ftp guy. Is there a GUI/tool way of accessing .htaccess and wp-config.php in future? (Don't forget to comment your code ;) )



via Tenor



No need to comment it - It didn't work :( I left the wp-config.php file the same as it was before.

We don't have a GUI tool for that, but I usually recommend using <u>sFTP</u> instead which gets pretty darn close to a GUI. I do think SSH access is quicker if you a terminal open already, though ;)

Carte blanche is carte blanche, so I hope you don't mind that I try downgrading GravityForms next. I'll take a quick backup before I do that.... Sorry about the delay... I had to respond to an email

> Carte blanche is carte blanche, so I hope you don't mind that I try downgrading GravityForms next. I'll take a quick backup before I do that.... Yes please... If oyu would be so king (sorry for the delay)



No worries! I've been working on that right now, but to be honest, it's not quite cooperating with me. It is complaining that the plugin isn't there whenever I specify a version

sellthelandnowcom@bpc-sellthelandnowcom-live-prod:~/public\$ wp plugin upda Success: Plugin already updated. sellthelandnowcom@bpc-sellthelandnowcom-live-prod:~/public\$ wp plugin upda Warning: gravityforms: Plugin not found. Error: No plugins installed.

Since I have a backup of the site already, I'll try deleting and reinstalling GravityForms, which shouldn't affect any of the data on your site. Just a moment more while I'm trying that

Inshalla

(I mean inshallah!)

Good luck and godspeed! Crossing fingers...

Any news?

FYI

On 1/8/25 13:48, Ryan Dick (Basecamp) wrote:

> I updated GF plugin this morning. But, the form was not displaying previous to the update. I updated the plugin in hopes it would resorve the issue.

Not good news. It looks like the issue I got with downgrading is not a bug, but rather it was done on purpose by the GravityForms team - I just found on their documentation that older versions are only available by contacting their support team directly

If you do need access to a prior version of Gravity Forms for testing or other purposes, please identify what you need and why in <u>your Support request</u> so we can review your issue. Note that providing access to previous versions is not guaranteed, and will be evaluated by the Support team on a case-by-case basis.



If you don't mind, I'll restore the backup so we can be back at square 1 with GF installed - I'll let you know as soon as that's done.... Thanks... I see it now...

kinsta	SellTheLandNow.com / WordPress sites /
Info	
Domains	Backup restoration in progress
Backups	A backup is currently being restored to this er little while depending on the size of your site. while the backup is being restored. We will no
Tools	restoration is complete.
Redirects	
Plugins and themes	
Add-ons	
IP deny	
Analytics	
0	

Yes... you may: "If you don't mind, I'll restore the backup so we can be back at square 1 with GF installed - I'll let you know as soon as that's done...." If you hadn't already



Yes, I did - that's what you're seeing Here's a manly hug: {{{HUG}}} Thank you Did you restore it to the BEFORE time or to the BROKEN time? Like to a couple days ago or to latest copy?



Right before I made any changes - I believe that's the broken time you mean. So, now we need to grovel to the GF people?

There's no third option, right? The next step is appealing to GF? Are we done?



Apologies again for the slow response

Honestly yes, I think that would be the best option at this point. The secret third option is to look at your site's code, find out where exactly it is calling GFFormsModel::is\_html5\_enabled, and then rewrite that so that it no longer uses this deprecated function. Again, this is outside of our scope of support, so I can't promise that my colleagues will be able to do something like this in the future - but if you don't mind waiting a little more I can see what else I can find out about that specifically

If you can give it a GO and then I will pursue a relationship with the GF people to see if they'll release the code to us. Pretty please.l



My current guess is the gravityview plugin - I ran a full text search and that's the only plugin that mentions this function....specifically, in these two files: ./wp-content/plugins/gravityview/templates/fields/field-post\_image-html.php

./wp-

content/plugins/gravityview/templates/deprecated/fields/post\_image.ph
p

I'm not a PHP developer, so I wouldn't be comfortable editing that code - but I do notice that this plugin has an update available: (from 2.30.1 to 2.33.2):

gravityperks	active	availa
gravityview	active	availa
gravityview-advanced-filter	active	availa

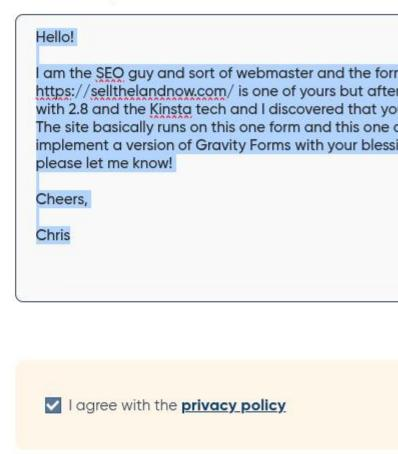
I'd say there's a decent chance that the gravityview developers probably fixed this between those two versions, so if you don't mind I'm gonna try updating that plugin - just a moment more....


Yes, try.

Please

53 of 200 max characters

## Question (Required)





I am sending this to GF

Sent

"Hello!

I am the SEO guy and sort of webmaster and the form you see on the front page of <u>https://sellthelandnow.com/</u> is one of yours but after looking at the debug issue, that form is deprecated with 2.8 and the Kinsta tech and I

discovered that you need to ask on a case by case basis. Pretty please? The site basically runs on this one form and this one deprecated code. We would like to download and implement a version of Gravity Forms with your blessing to install it into <u>https://sellthelandnow.com/</u> -- please let me know! Cheers, Chris"



Sounds good - fingers crossed I'm hoping they respond quickly, but if they're taking too long it is not a bad idea to check with a dev yourself as well just in case



via Tenor And you did that update of the plugin?



Yep, no change :( The newer version does remove that deprecated function, but the form is still not showing up.... so maybe that function was a red herring the whole time. Maybe that's why the WP\_DEBUG trick didn't work earlier.

OK, I guess we hit a wall. I hope the dev team isn't still on holiday.

(I mean nobody works as hard as you, Isaac)



I'm flattered